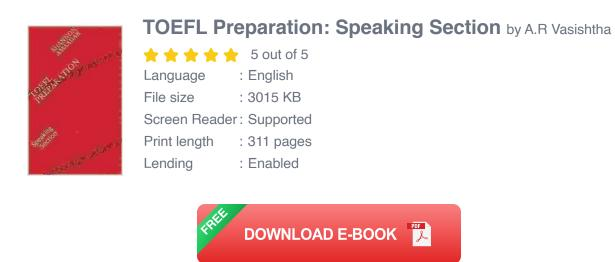
TOEFL Preparation: The Ultimate Guide to the Speaking Section

The TOEFL (Test of English as a Foreign Language) is a standardized English language proficiency test that is required by many universities and institutions around the world. The test consists of four sections: Reading, Listening, Speaking, and Writing. The Speaking section is designed to assess your ability to communicate effectively in English in a variety of academic and social situations.



The Speaking section of the TOEFL is divided into four tasks. In Task 1, you will be asked to describe a familiar topic. In Task 2, you will be asked to compare and contrast two related topics. In Task 3, you will be asked to discuss an academic topic. In Task 4, you will be asked to express your opinion on a given topic.

Each task is timed, and you will have a limited amount of time to prepare your response. It is important to practice speaking in English regularly to improve your fluency and accuracy. There are many resources available online and in libraries that can help you prepare for the TOEFL Speaking section.

Understanding the TOEFL Speaking Section Format

The TOEFL Speaking section is divided into four tasks, each of which has a specific format and time limit. Here is a breakdown of each task:

- 1. **Task 1:** Describe a familiar topic. You will have 45 seconds to prepare your response and 45 seconds to speak.
- 2. **Task 2:** Compare and contrast two related topics. You will have 45 seconds to prepare your response and 45 seconds to speak.
- 3. **Task 3:** Discuss an academic topic. You will have 1 minute to prepare your response and 1 minute to speak.
- 4. **Task 4:** Express your opinion on a given topic. You will have 1 minute to prepare your response and 1 minute to speak.

It is important to note that the tasks may be presented in a different order on your test day. You will also have a short break between each task.

Tips for Answering TOEFL Speaking Section Questions

Here are some tips for answering TOEFL Speaking section questions effectively:

- Practice speaking in English regularly. The more you practice, the more fluent and accurate your speech will become.
- Be familiar with the TOEFL Speaking section format. Make sure you understand the different tasks and the time limits for each one.

- Brainstorm ideas before you start speaking. This will help you organize your thoughts and ensure that you don't forget important points.
- Use clear and concise language. Avoid using slang or colloquialisms.
- Speak at a natural pace and volume. Don't speak too quickly or too slowly.
- Make eye contact with the examiner. This will help you build a rapport with the examiner and show that you are confident in your speaking abilities.
- Don't be afraid to make mistakes. Everyone makes mistakes when they speak a foreign language. Just focus on communicating your ideas clearly and accurately.


Sample TOEFL Speaking Section Questions

Here are some sample TOEFL Speaking section questions to help you practice:

- 1. **Task 1:** Describe your favorite place to visit. Why do you like it so much?
- 2. **Task 2:** Compare and contrast living in a big city and living in a small town. Which do you prefer and why?
- 3. Task 3: Discuss the importance of education. How has education impacted your life?
- 4. **Task 4:** Express your opinion on the following statement: "Social media is a positive force in society." Do you agree or disagree? Why?

These are just a few examples of the types of questions that you may encounter on the TOEFL Speaking section. It is important to practice answering a variety of questions so that you are prepared for anything on test day.


The TOEFL Speaking section is an important part of the TOEFL exam. By understanding the format of the section and practicing speaking in English regularly, you can improve your chances of success. With hard work and dedication, you can achieve your desired TOEFL score and reach your academic goals.



TOEFL Preparation: Speaking Section by A.R Vasishtha

****	5 out of 5
Language :	English
File size :	3015 KB
Screen Reader:	Supported
Print length :	311 pages
Lending :	Enabled





Moving to Costa Rica With Kids: A Comprehensive Guide for Families

Costa Rica is a beautiful country with a lot to offer families. From its stunning beaches and lush rainforests to its friendly people and...



Travels in False Binary: Exploring the Complexities of Gender Fluidity and Identity

In a world rigidly divided into male and female, those who defy these binary categories often find themselves navigating a complex and often...