
Learn to Drive in 10 Easy Stages: A Comprehensive Guide for Aspiring Drivers



Embarking on the journey to obtain a driver's license can be an exciting yet daunting task. Navigating the complexities of road regulations and mastering the art of vehicle operation requires both theoretical knowledge and practical application. This comprehensive guide will provide aspiring drivers with a structured and simplified approach to learning to drive in 10 easy stages, empowering them to embark on this transformative experience with confidence and ease.

Stage 1: Understanding Road Signs and Traffic Laws

The foundation of safe driving lies in a thorough understanding of road signs and traffic laws. Familiarize yourself with the various types of signs and their meanings, including regulatory, warning, and informational signs. Additionally, it is essential to grasp the basic rules of the road, such as right-of-way, speed limits, and traffic signals. Equipping yourself with this knowledge will lay the groundwork for responsible and lawful driving practices.



Learn to Drive in 10 Easy Stages by Steven L. Emanuel					
Language	: English				
File size	: 16969 KB				
Text-to-Speech	: Enabled				
Screen Reader	: Supported				
Enhanced typesetting : Enabled					
Print length	: 347 pages				



Stage 2: Practicing in a Controlled Environment

Before venturing onto public roads, it is highly recommended to practice driving in a controlled environment, such as an empty parking lot or a driving simulator. This provides a safe and supervised space to develop basic vehicle handling skills, including steering, acceleration, and braking. Begin by practicing in slow, controlled movements to gain familiarity with the vehicle's responses and build confidence behind the wheel.

Stage 3: Learning Basic Maneuvers

Once you have mastered basic vehicle handling, it is time to progress to more complex maneuvers. Start by practicing maneuvers that require

precise control, such as parallel parking and three-point turns. These exercises will enhance your spatial awareness, coordination, and ability to maneuver the vehicle in tight spaces. Gradually increase the difficulty of these maneuvers as your skill level improves.

Stage 4: Developing Defensive Driving Skills

Defensive driving is a crucial aspect of safe driving that involves anticipating and avoiding potential hazards on the road. Learn to identify potential dangers, such as other vehicles, pedestrians, and road conditions, and develop strategies to react appropriately. Defensive driving techniques include maintaining a safe following distance, being aware of blind spots, and anticipating the actions of other drivers.

Stage 5: Driving in Various Conditions

As your driving skills progress, it is essential to practice driving in different conditions to gain experience and adapt to changing road environments. This includes driving in various weather conditions, such as rain, snow, and fog, as well as driving at night, which presents unique challenges and requires increased concentration.

Stage 6: Building Confidence on Public Roads

Once you are comfortable driving in a controlled environment, it is time to gradually transition to driving on public roads. Begin by driving in familiar areas during off-peak hours to minimize traffic and potential hazards. As you gain confidence, gradually increase the distance and complexity of your journeys until you are comfortable driving in a variety of road conditions and traffic situations.

Stage 7: Mastering Advanced Driving Techniques

As your driving skills continue to develop, consider seeking professional instruction to learn advanced driving techniques, such as skid control, emergency braking, and evasive maneuvers. These advanced skills can significantly enhance your driving abilities and provide you with the confidence to handle unexpected situations safely and effectively.

Stage 8: Preparing for the Driving Test

The driving test is the culmination of your learning journey and the gateway to obtaining your driver's license. Thoroughly review the road rules and regulations and practice driving under test conditions to ensure your readiness. Familiarize yourself with the specific requirements and maneuvers that may be included in your driving test to increase your chances of success.


Stage 9: Obtaining Your Driver's License

Passing the driving test is a significant milestone and a testament to your hard work and dedication. Upon obtaining your driver's license, it is essential to maintain your driving skills and knowledge by staying up-to-date with road rules and regulations and practicing safe driving habits.

Stage 10: Continued Learning and Improvement

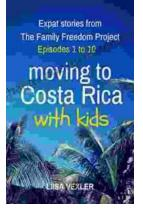
The journey of learning to drive does not end with obtaining your driver's license. Continue to seek opportunities to improve your driving skills and knowledge, such as taking refresher courses or participating in advanced driving programs. The more you drive, the more confident and experienced you will become, ultimately enhancing your safety and enjoyment on the road.

Learning to drive is a transformative experience that empowers individuals with freedom, independence, and the ability to explore the world beyond their immediate surroundings. By following these 10 easy stages, aspiring drivers can embark on this journey with confidence, laying the foundation for a lifetime of safe and responsible driving. Remember, practice, patience, and a commitment to continuous learning are key to mastering the art of driving and becoming a skilled and competent driver on the road.



🛨 🚖 🛨 🔺 4.7 c	ΟL	ut of 5
Language	:	English
File size	;	16969 KB
Text-to-Speech	:	Enabled
Screen Reader	:	Supported
Enhanced typesetting	:	Enabled
Print length	:	347 pages





Moving to Costa Rica With Kids: A Comprehensive Guide for Families

Costa Rica is a beautiful country with a lot to offer families. From its stunning beaches and lush rainforests to its friendly people and...



Travels in False Binary: Exploring the Complexities of Gender Fluidity and Identity

In a world rigidly divided into male and female, those who defy these binary categories often find themselves navigating a complex and often...